DATA SHEET. Model: TL-110P-2.

Self-contained emergency luminaire with maintained and non-maintained functioning mode of the Tabled Series.





Description

Self-contained emergency luminaire for surface mounting, recessed mounting through a spring kit or flush mounting through a flushing frame.

Illumination by means of an extra-flat LED tablet which is adjustable in 7 different angles. Breakthrough design with transparent, soft opal (-8%) or strong opal (-30%) diffuser.

Technical characteristics

21 x LED White 5,700 K Lamp in emergency 21 x LED White 5,700 K Lamp in maintained Flux in emergency 118 lm

2.0 W

Class II

Yes (TL-300) IP44 - IK04

84 lm Flux in maintained

Charge indicator LED 1 x LED green

Autonomy

Supply voltage 230 Vac - 50 Hz $0 \div 40^{\circ}C$ Operation temperature Mains power maintained 3.6 W

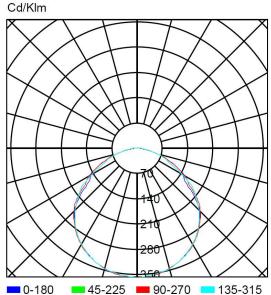
Mains power emergency

Battery

Remote controllable **Protection rating**

Electrical insulation

Applicable legislation



Photometric curve

CE marking (93/68/CEE): 2014/35/EU 2014/30/EU 2011/65/EU

Ni-Cd (HT) 2.4 V – 1.5 Ah

DATA SHEET. Model: TL-110P-2 Rev. 01 (March 2024)





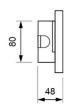


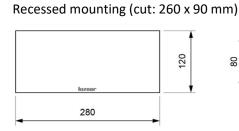


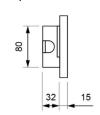
Dimensions

Surface mounting

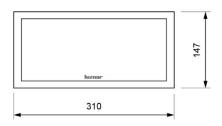


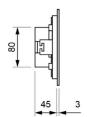






Flush mounting (cut: 292 x 130 mm)





Orientation capacity

Unique performance on the market due to the ability to direct the light beam at 7 angles $(0^{\circ} - 15^{\circ} - 30^{\circ} - 45^{\circ} - 60^{\circ} - 75^{\circ} - 90^{\circ})$ as long as the emergency luminaire is not recessed or flushed.















DATA SHEET. Model: TL-110P-2 _ Rev. 01 (March 2024)



